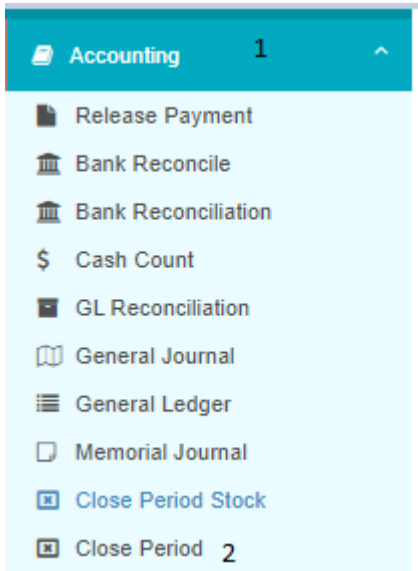
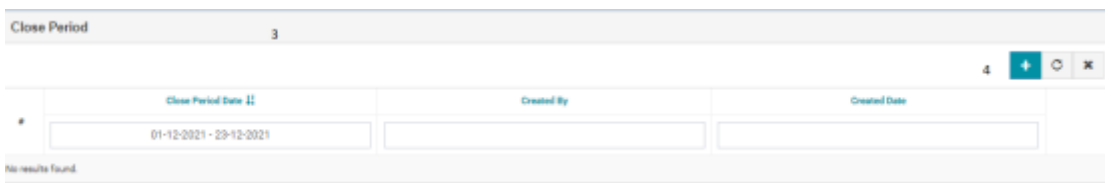


7.4 Closed Period

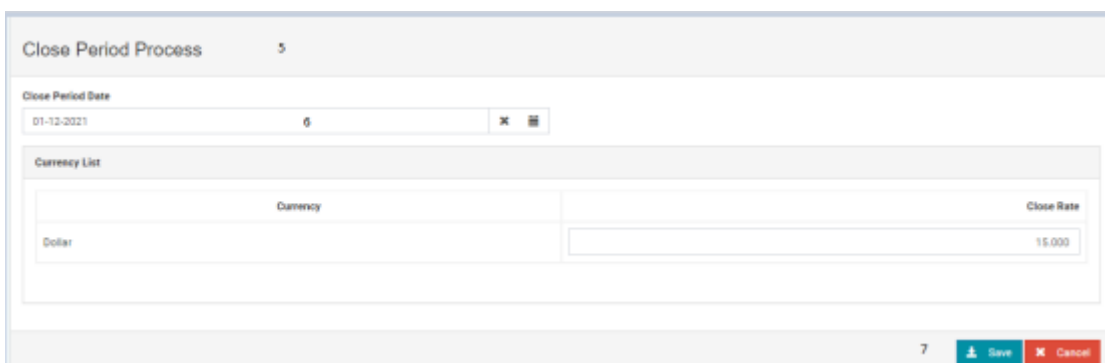
Digunakan Untuk Mengclosed periode tertentu baik transaksi stock maupun keseluruhan. Adapun langkah-langkah sebagai berikut :



- 1.Masuk ke Modul Accounting
- 2.Masuk ke Menu Close Period



- 3.Masuk ke tampilan Close Period
- 4.Klik Add (+)



- 5.Masuk ke tampilan Closed Period Process
- 6.Pilih Close period Date

7.Klik Save

Revision #1

Created Sat, Feb 5, 2022 5:30 AM by [Arther](#)

Updated Sat, Feb 5, 2022 5:32 AM by [Arther](#)